# Everything you love about foam dressings and more

Available on Drug Tariff from 1<sup>st</sup> November 2012

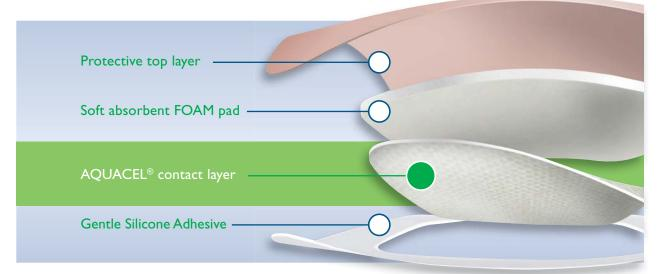


The **only** FOAM that has it all – comfort, simplicity and the healing benefits of an AQUACEL<sup>®</sup> contact layer



#### NCWAQUACEL Foam Everything you love abo

#### Flexible, Soft and Gentle





- Simple to use
- Easy to apply and remove
- Suitable for all exuding wounds
- Waterproof, viral & bacterial barrier<sup>2,a</sup>



### An ideal combination of AQUACEL<sup>®</sup> contact layer and a gentle silicone adhesive

- Reduces pain while in situ and upon removal<sup>1</sup>
- Repositions without trauma<sup>1</sup>
- Minimises patient anxiety about painful dressing changes<sup>3</sup>
- Adhesive does not stick to gloves or itself
- Healing benefits of an AQUACEL<sup>®</sup> contact layer



Before AQUACEL® Foam\*

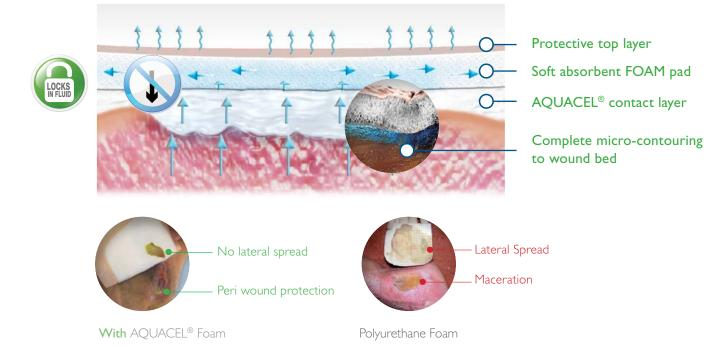


After AQUACEL® Foam\*

\* Images used with the kind permission of Rosalyn Thomas, Deputy Head of Podiatry, Diabetes Centre, Morriston Hospital Swansea. Note wound was managed post larval therapy with AQUACEL Extra and AQUACEL Foam dressing due to high exudate levels. Once exudate levels decreased and the wound became shallow AQUACEL Foam was continued as primary dressing.

## Out foam dressings and more

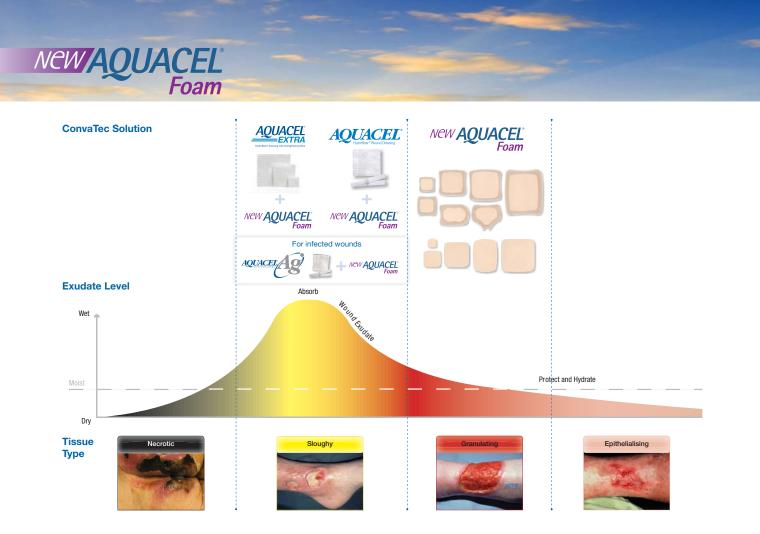
Facilitates Healing: the *only* FOAM to vertically wick which minimises lateral spread of fluid, reducing risk of maceration<sup>a4-7</sup>



### The only FOAM that has it all – comfort, simplicity, and the healing benefits of an AQUACEL<sup>®</sup> contact layer

	AQUACEL® Foam Dressing	Mepilex <sup>™</sup> Border Dressing	Allevyn™ Gentle Border	Biatain™ Silicone
Comparable total fluid handling <sup>a8</sup>	$\checkmark$	$\checkmark$	$\checkmark$	$\checkmark$
Gentle Adhesive for the skin <sup>a9</sup>	$\checkmark$	$\checkmark$	$\checkmark$	$\checkmark$
Adhesive not covering wound contact area	$\checkmark$	-	-	$\checkmark$
Observed complete micro-contouring to simulated wound bed <sup>a10</sup>	$\checkmark$	-	-	-

<sup>a</sup>As demonstrated in vitro.



Product Code	Dressing Size	Pad Size	Pack Size	PIP Codes	NHS Codes
NON-ADHESIVE					
420631	5 cm x 5 cm	5 cm x 5 cm	10	369-9311	ELY412
420633	10 cm x 10 cm	10 cm x 10 cm	10	369-9329	ELY413
420635	15 cm x 15 cm	15 cm x 15 cm	5	370-2750	ELY414
420636	20 cm × 20 cm	20 cm x 20 cm	5	370-2776	ELY416
420637	15 cm x 20 cm	15 cm x 20 cm	5	370-2768	ELY415
ADHESIVE					
420680	10 cm x 10 cm	7 cm x 7 cm	10	370-2784	ELY417
420619	12.5 cm x 12.5 cm	8.5 cm x 8.5 cm	10	370-2792	ELY418
420621	17.5 cm x 17.5 cm	13.5 cm x 13.5 cm	10	370-2800	ELY419
420623	21 cm x 21 cm	17 cm x 17 cm	5	370-2818	ELY420
420624	25 cm x 30 cm	19 cm x 24 cm	5	370-7361	ELY421
ADHESIVE HEEL					
420625	19.8 cm x 14 cm (Heel)	14 cm x 8.7 cm	5	370-7486	ELY422
ADHESIVE SACRAL					
420626	20 cm × 16.9 cm (Sacral)	11.4 cm x 13.5 cm	5	370-6041	ELY423



ACEL

0

To learn more about AQUACEL® foam dressing or to arrange a visit from your ConvaTec representative, please call 0800 289 738 (UK) or 1800 946 938 (ROI).

#### www.convatec.com/aquacelfoam

References: I. Healthy/Volunteer Study Report, Protocol CW-0207-11-A736, Data on File, ConvaTec Inc. 2. AQUACEL® foam dressing-waterproofness, bacterial and viral barrier testing, WHR13538 MS069, Data on File, ConvaTec Inc. 3. Moffalt CJ, Understanding wound pain and trauma: an international perspective. In:Pain at Wound Dressing changes. European Wound Management Association Position Document. 4. Walker M, Hobot JA, Newman GR, Bowler PF, Scanning electron microscopic examination of bacterial immobilisation in a carboxymethylcellulose. 5. Robinson BJ. The use of a hydrofiber dressing in wound management. JWound Care. 2000;9(1):32-34. 6. Waring MJ, Parsons D. Physico-chemical characterisation of carboxymethylated spun cellulose fibres. Biomaterials. 2001;2(2):9:03-912. 7. In vitro testing of AQUACEL® foam and competitor dressings-fluid handling capacity. WHR13532 MS065. Data on File, ConvaTec Inc. 8. In vitro testing of AQUACEL® foam and competitor dressings-fluid handling capacity. WHR3532 MS07. Data on File, ConvaTec Inc. 9. CVT trials 17650 and foam competitor products: evaluation of cellular adhesion to wound dressings. CCA084.Data on File, ConvaTec Inc. 10. In-vitro testing of AQUACEL® foam dressings and competitor dressings and competitor dressings-fluid handling capacity. WHR3532 MS067. Data on File, ConvaTec Inc. 9. CVT

AQUACEL®, the AQUACEL® logo, ConvaTec, the ConvaTec logo, Hydrofiber and the Hydrofiber logo are trademarks of ConvaTec Inc., and are registered trademarks in the U.S. All other trademarks are the property of their respective owners. © 2012 ConvaTec Inc. AP- 013189-GB WCON577



