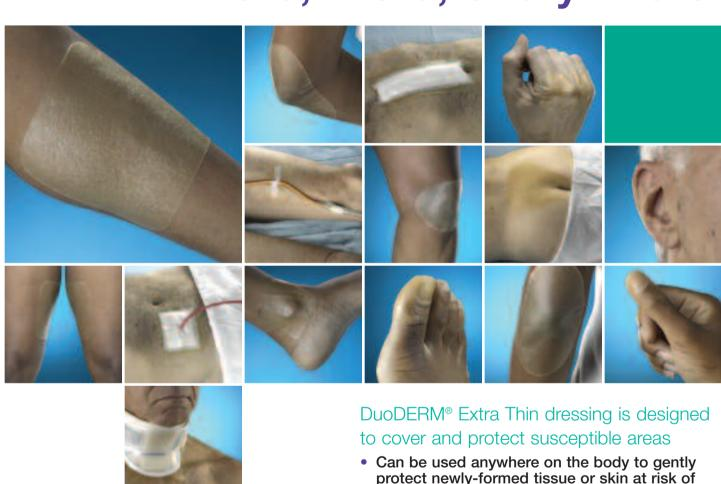


# Designed to support wound repair and to protect skin... here, there, everywhere!




- protect newly-formed tissue or skin at risk of breakdown
- Designed to reduce cost of care

### Supports moist wound healing

- Provides a moist wound healing environment that supports epithelialization1
- May be used on skin tears, superficial wounds, dry-to-lightly exuding dermal ulcers, and postoperative wounds







DuoDERM<sup>®</sup> Extra Thin dressings offer so many product benefits... whether you want to support wound repair or to protect skin.

### Designed for patient comfort

- Translucent backing is designed to prevent needless dressing changes that can cause discomfort and disturb healing
- · Thin design is flexible and conformable
- Designed to promote a moist wound environment, which supports healing and prevents damage to new epithelium upon removal
- · Moisture-resistant for ease of cleaning/showering

## Incredibly versatile

- Can be used as a primary or secondary dressing
- Available in a wide variety of sizes and shapes including oval, square, and rectangle
- Can be cut to shape

## Creates a moist wound healing environment

 DuoDERM is the only hydrocolloid dressing with both a Triple Hydrocolloid Matrix<sup>®</sup> and a viral/bacterial barrier\*<sup>2-4</sup>

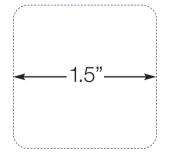
## Helps to reduce cost of care for caregiver

- Preventing breakdown may spare cost of treating wounds that may have developed
- Long wear time means fewer dressings required
- DuoDERM Extra Thin dressing is a low-cost hydrocolloid

# DuoDERM Extra Thin dressings come in the following sizes and shapes



Unit Size	<b>Product Number</b>	<b>Quantity Per Box</b>	HCPCS Code
Spot			
1.25" x 1.5"	187932	20	A6234
Rectangle			
2" x 4"	187900	20	A6234
2" x 8"	187961	10	A6234
Square			
3" x 3"	187901	20	A6234
4" x 4"	187955	10	A6234
6" x 6"	187957	10	A6235
Oval			
4" x 6"	187902	10	A6235
Triangle			
6" x 7"	187903	10	A6235



Any wound larger than 1.5" needs a dressing larger than 4"x4"!

References: 1. Greguric S, Budimcic D, Soldo-Belic A, et al. Hydrocolloid dressing versus a conventional dressing using magnesium sulphate pasts in the management of venous leg ulcers. Acta Dermatovenerol Croat. 1994;2:65-71. 2. Wilson P, Burroughs D, Dunn LJ. Methicillinresistant Staphylococcus aureus and hydrocolloid dressings. Pharm. 1998;243:787-788. 3. Metz PM, Marshall DA, Eastin WH. Occlaive wound dressings to prevent bacterial invasion and wound infection. J Am Acad Dermatot. 1985;12:652-668. 4. Bowley PG, Delargy H, Prince D, Fondberg L. The viral barrier properties of some occlaive dressings and their role in Infection control. Wounds 1993;51:2662-668.

Please see package insert for full product information including instructions for use \*While intact without leakage.

DuoDERM is a registered trademark of E.R. Squibb & Sons, L.L.C.

©2005 E.R. Squibb & Sons, L.L.C. Printed in U.S.A.



US-05-464